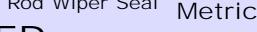
#### **Claron**Polyseal®

### Double Acting Rod Wiper Seal









#### Design

Claron **Style PFP** double acting Rod wiper is designed to remove potential system contaminents from a reciprocating rod during the negative stroke and to assist sealing by collecting the fluid film on the positive stroke. It is classified as a heavy duty rod wiper. The wiper is precision moulded in 92° Shore A Polyurethane with an accurately machined lip. The wiper has a metal case designed to press fit in the housing thus retaining the wiper. The press fit design of this wiper allows it to be used in a simple open ended housing. The sizes are to common Japanese housing standards.

Claron Wiper Seals Style PFP should not be utilised in combination with double-acting Rod seals unless the housing design allows for pressure relief between the wiper and the seal.

#### **Operating Conditions**

Optimum service conditions are affected by temperature, speed and surface finish.

Refer to Appendix 1 for further information.

Continuous	operating	temperature	for	various	Fluids
------------	-----------	-------------	-----	---------	--------

AU Polyurethane						
DIN	Hydraulic Fluid Description	ů				
Н	Mineral oil without additives	100				
H-L	Mineral Fluid with anti corrosion and anti ageing additives	100				
H-LP	Mineral oil as HL plus additives reducing wear, raising load	100				
H-LPD	Mineral oil as H-LP but with detergents and dispersants	100				
H-V	Mineral oil as H-LP plus improved viscosity temp.	100				
HFA E	Emulsions of mineral oil in water. Water content 80-95%	40				
HFA S	Synthetic oil in water. Water content 80-95%	40				
HFB	Emulsions of water in mineral oil. Water content 40%	40				
HFC	Aqueous polymer solutions. Water content 35%	ns				
HFD R	Phosphoric acid ester based	ns				
HFD S	Chlorinated hydrocarbon based	ns				
HFD T	Mixtures of HFD R and HFD S	ns				
HEPG	Polyglycol based	ns				
HETG	Vegetable Oil based	60				
HEES	Fully synthetic ester based	60				

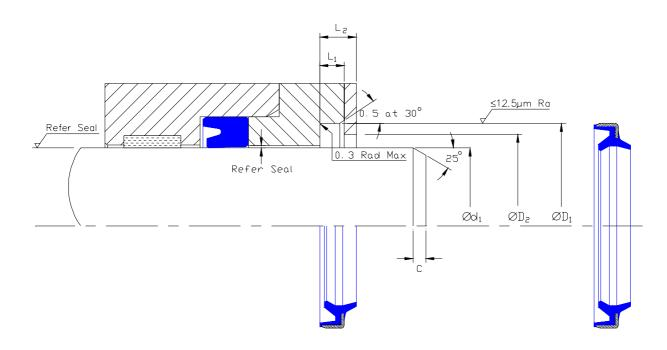
#### Housing

For surface finish and recommended lead in chamfers refer to the illustration below. For housing dimensions and machining tolerances refer to the catalogue page of selected seal.

Refer to appendix 4 for value of tolerance symbols.

#### Fitting

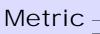
Style PFP is designed to press fit into the open ended housings. For the seal to function correctly, it is important that care be taken in fitting the seal within its housing. For a detailed checklist, refer to Appendix 3.



issue 1 - 20/10/98 D10-1

## **Claron**Polyseal®







# **PFP**



Claron	Nominal Dimensions & Machining Tolerances					
Part Number	Refer Seal Selection Ød <sub>1</sub>	H8 ØD₁	+0.30 -0.00 ØD <sub>2</sub>	+0.30 -0.00 L <sub>1</sub>	Nominal $L_{\!_2}$	
PFP 020033 PFP 025037 PFP 030042 PFP 035047 PFP 035047/1 PFP 040050/1 PFP 040052 PFP 040052/1	20 25 30 35 35 40 40 40	33 37 42 47 47 50 52 52	28 32 37 42 47 47 47	6 6 7 7 7 7	9 9 10 10 10 10	
PFP 045057 PFP 045057/1	45 45	57 57	52 52	7 7	10 10	
PFP 050062 PFP 050062/1 PFP 055069 PFP 060074 PFP 065079	50 50 55 60 65	62 62 69 74 79	57 57 62 67 72	7 7 8 8 8	10 10 11 11 11	
PFP 070084 PFP 075089 PFP 080094 PFP 085099 PFP 090104	70 75 80 85 90	84 89 94 99 104	77 82 87 92 97	8 8 8 8	11 11 12 11 11	
PFP 095109 PFP 100114 PFP 110126 PFP 120136 PFP 130146	95 100 110 120 130	109 114 126 136 146	102 107 118 128 138	8 8 9 9	12 11 12 12 12	
PFP 140160 PFP 150170 PFP 160180 PFP 200225	140 150 160 200	160 170 180 225	150 160 170 212	10 10 10 12	14 14 14 17	

issue 2 - 21/02/02 D10 - 2